

## YSL30 SERIES



Input: 100-240VAC 50-60Hz Output Voltage: 5V-24V DC Rated Power: 30W max

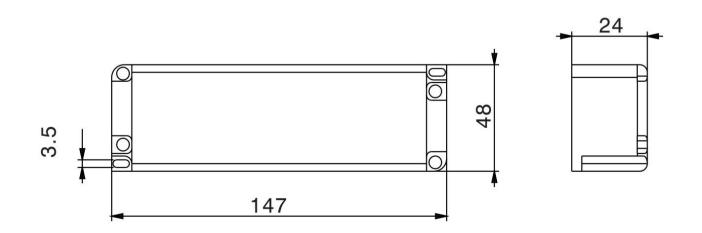
#### Features

- Universal Input: 100-240V AC 50-60Hz
- RoHS Compliance
- EMI Standard EN55015:2019+A11
- Safety Standard: EN61347-1:2015, EN61347-2-
- 13:2014+A1:2017, UL8750
- Inrush current<65A AC230V/50Hz
- High efficiency & low power consumption
- Short Circuit, Over Current and Over Voltage Protection
- Over temperature protection
- 100% full load burn-in test
- Dimming available

### Application

LED lights bring LED indoor lighting LED decorative lighting LED building lighting

### Dimensions and Installation



# 

LED Power Supply

# **YSL30** SERIES

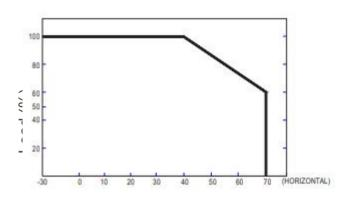
MODEL DETAIL SPEC.		YSL30-1202500	YSL30-2401250
INPUT	Input Voltage:	100-240VAC/ 200-240VAC	
	Input Frequency:	50-60Hz	
	Inrush Current:	65 Amps max. at 230VAC/50Hz,full load	
	AC Current:	0.21A/230VAC	
	Leakage Current:	< 0.25mA/240VAC	
	Efficiency:	83%	83%
OUTPUT	DC Voltage:	12V	24V
	Rated Current:	2.5A	1.25A
	Rated Power:	30W	30W
	Voltage Tolerance:	±5.0%	±5.0%
	Ripple and Noise:	120mVp-p	240mVp-p
	Line Regulation:	±3%	
	Load Regulation:	±5%	
	Setup, Rise, Hold Up time:	1s, 10ms/60ms 230VAC 1000ms, 1ms/25ms 115VAC at full load	
ENVIRONMENTAL	Operating Temperature:	$-20 \sim +60$ (Refer to "Derating Curve")	
	Storage Temp:	-40°C ~ 85°C	
	Storage Humidity:	20 ~ 95% RH	
	Working Humidity:	$20 \sim 95\%$ RH non-condensing	
PROTECTION	Over Load:	Above 105% rated output power	
		Protection type: Hiccup mode, recovers automatically after fault condition is removed	
	Over Voltage:	12V:13.8 ~ 16.2V 24V:27.6 ~ 32.4V	
		Protection type: Shut down o/p voltage, re-power on to recover	
	Over Temperature:	Shut down o/p voltage, re-power on to recover	
SAFETY & EMC	Safety Regulations:	EN61347-2-13:2014+A1:2017,EN61347-1:2015;EN62493:2015	
	Withstand Voltage:	I/P-O/P:3750KVAC	
	Harmonic	EN61000-3-2 Class C EN61000-3-3	
	EMI:	Compliance to EN55015	
	EMS:	compliance to 61547:2009	
OTHER	MTBF:	200,000 Hours Minimum at Full Load at 25°C Ambient	
	Size:	147*48*24mm	
	Weight:	140g / pcs	
	Packaging:	100PCS/CTN,37.5*28.5*24cm	



LED Power Supply

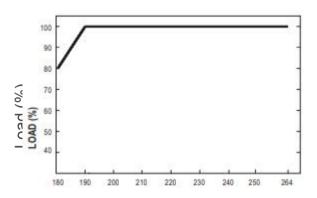
### **YSL30** SERIES

Deduction curve and temperature



Environment temperature(°C)





Input voltage(VAC)

### **Functional Diagram**

