

YSL150 CC SERIES



Input: 100-240VAC/200-240V 50-60Hz Output Current: depend on requirement Rated Power: 200W max

Features

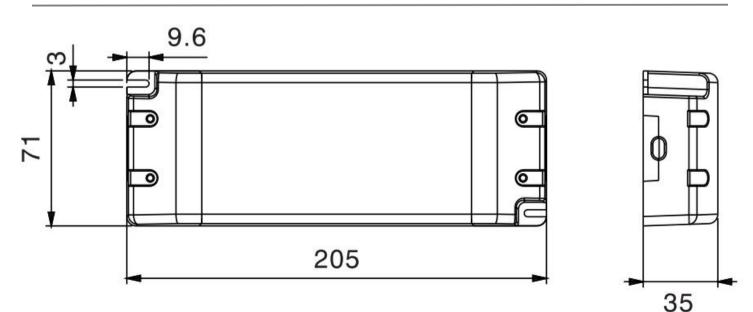
- Universal Input: 100-240V/200-240V AC 50-60Hz
- RoHS Compliance
- EMI Standard EN55015
- Safety Standard: EN61347-1, EN61347-2-13, UL8750
- Inrush current<65A AC230V/50Hz
- High efficiency & low power consumption
- Short Circuit, Over Current and Over Voltage Protection
- Over temperature protection
- 100% full load burn-in test



Application

LED lights bring LED indoor lighting LED decorative lighting LED building lighting

Dimensions and Installation





YSL150 CC SERIES

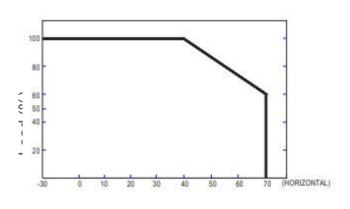
MODEL DETAIL SPEC (allow for customized		YSL150-2000	YSL150-2400	YSL150-3600	YSL150-4200	
	Input Voltage:	100-240VAC/ 200-240VAC				
INPUT	Input Frequency:	50-60Hz				
	Inrush Current:	65 Amps max. at 230VAC/50Hz,full load				
	AC Current:	0.85A/230VAC				
	Leakage Current:	< 0.35mA/240VAC				
	Efficiency:	92%	92%	92%	92%	
OUTPUT	Rated Current:	2000mA	2400mA	3600mA	4200mA	
	Voltage Range:	60-100V	50-83.3V	40-55.5V	30-47.6V	
	Rated Power:	200W	00W	200W	200W	
	Current Tolerance:	±5.0%	±5.0%	±5.0%	±5.0%	
	Ripple and Noise:	<5%	<5%	<5%	<5%	
	Line Regulation:	±3%				
	Load Regulation:	±5%				
	Setup, Rise, Hold Up time:	1s, 10ms/60ms 230VAC 1000ms, 1ms/25ms 115VAC at full load				
ENVIRONMENTAL	Operating Temperature:	-20 \sim +50 (Refer to "Derating Curve")				
	Storage Temp:	-40°C ~ 85°C				
	Storage Humidity:	20 ~ 95% RH				
	Working Humidity:	$20 \sim 95\%$ RH non-condensing				
PROTECTION	Over Load:	Above 105%-130% rated output power				
		Protection type: Hiccup mode, recovers automatically after fault condition is removed				
	Over Voltage:	Above 105%-130% rated output power				
		Protection type: Shut down o/p voltage, re-power on to recover				
	Over Temperature:	Shut down o/p voltage, re-power on to recover				
SAFETY & EMC	Safety Regulations:	EN61347-2-13:2014+A1:2017,EN61347-1:2015;EN62493:2015				
	Withstand Voltage:	I/P-O/P:3750KVAC				
	Harmonic	EN61000-3-2 Class C EN61000-3-3				
	EMI:	Compliance to EN55015				
	EMS:	compliance to 61547:2009				
OTHER	MTBF:	200,000 Hours Minimum at Full Load at 25°C Ambient				
	Size:	205*71*35mm				
	Weight:	7000g / pcs				
	Packaging:	20PCS/CTN,37.5*28.5*	20PCS/CTN,37.5*28.5*24cm			



LED Power Supply

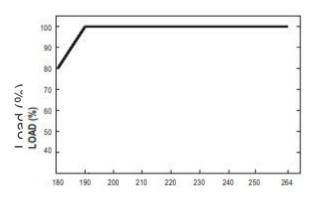
YSL150 CC SERIES

Deduction curve and temperature



Environment temperature(°C)





Input voltage(VAC)

Functional Diagram

